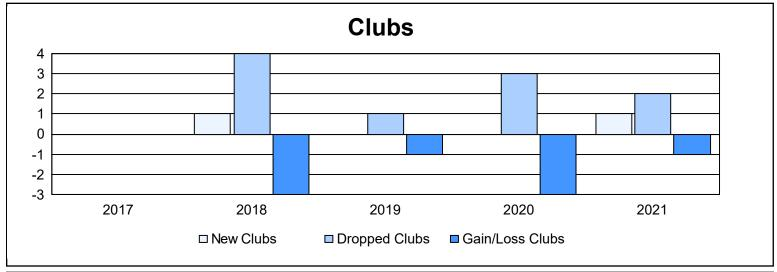
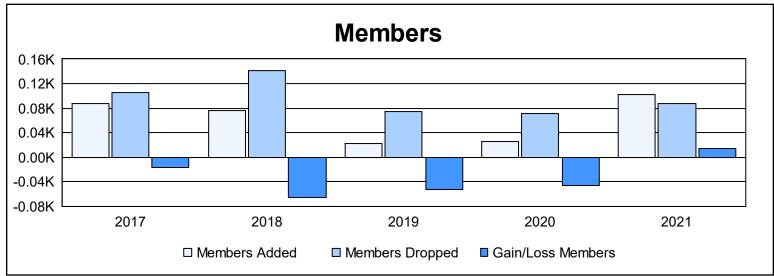
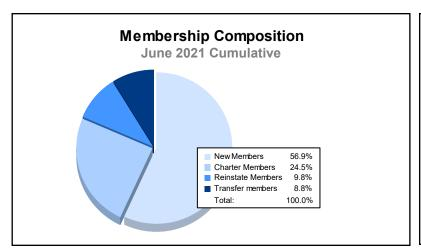
District T 2

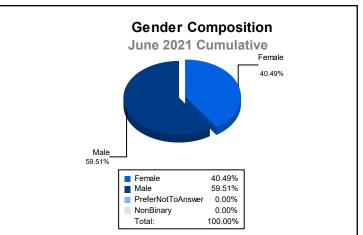
As of June 2021 Cumulative

Year	New Clubs	Dropped Clubs	Gain/ Loss Clubs	New Members	Charter Members	Reinstate Members	Transfer Members	Total Member Added	Total Members Dropped	Gain/ Loss Members
2016-2017	0	0	0	75	0	4	9	88	105	-17
2017-2018	1	4	-3	50	20	1	5	76	141	-65
2018-2019	0	1	-1	16	1	3	3	23	75	-52
2019-2020	0	3	-3	15	3	1	6	25	71	-46
2020-2021	1	2	-1	58	25	10	9	102	88	14
Average	0	2	-2	43	10	4	6	63	96	-33









MBR0065 Page 2 of 2 5/10/2022 2:53:33AM